

## Boating & Water Safety Activity Book









Dear Parents,

On behalf of Safe Kids Grand Forks, we hope you and your children enjoy this coloring and activity book. It has been created as a means to teach children some water safety tips while allowing them to be creative with coloring.

Did you know that drowning is the second leading cause of accidental injury-related death to children ages 14 and under, taking nearly 1,000 lives each year. For every child who drowns, 4 more are hospitalized for near-drowning; for every hospital admission, approximately 4 are treated in hospital emergency rooms. The majority (92%) of the children who survive are discovered within 2 minutes of submersion and most (86%) children who die are found after 10 minutes.

Most drownings and near-drownings happen in residential swimming pools and can occur in a matter of seconds and in less than 1 inch of water. More than half of these take place in a child's home pool and 1/3rd occur at the homes of friends, neighbors, or relatives.

Drownings are a silent killer. Most children who drown are not heard, even as they fall into the water. They simply slip beneath the water and stay under. This is why it is so important to supervise visually and not depend on hearing a child in distress in the water.


Therefore, children need active adult supervision in and around water AT ALL TIMES. Active supervision does not include eating, visiting, resting or other distraction activities.

It is recommended that all adults and children over age 13 should learn CPR.

A lifeguard is not a substitute for parent/guardian supervision of children, it is an addition. Please remember to be close enough to see, hear and reach your children at all times.

We hope this provides you with some helpful information and tips on how to keep your children safe when they are in and around water. If you have questions please contact Safe Kids at 701-780-1489, or e-mail safekids@altru.org.

Carma Hanson, MS, RN Coordinator, Safe Kids Grand Forks



## You're going boating with friends.

Can you find these things on your packing list that will keep you safe?

Q	F	Z	В	L	5	X	С	Α	J	N	F	Р	Z	0	L	Α
Н	S	I	L	D	U	R	W	V	F	U	У	K	M	V	W	В
Р	R	U	F	T	Ν	S	У	Z	V	G	A	Н	P	Н	C	D
J	M	Ρ	Ν	J	G	X	K	Н	U	E	I	K	I	J	M	Р
W	Q	Z	5	Н	L	W	A	T	E	R	T	5	L	I	C	٧
M	A	P	5	В	A	U	Q	0	Р	A	T	L	Р	X	V	R
J	Ν	M	A	V	S	T	D	0	K	L	F	A	Ν	R	0	Н
0	X	A	P	T	S	Н	X	L	E	F	У	M	J	I	P	Q
R	E	J	M	K	Ε	U	У	K	M	L	В	Н	D	K	P	Z
В	Н	У	0	I	S	Ρ	Z	I	X	V	J	A	C	K	E	Т
F	U	D	C	I	L	S	M	T	Н	D	R	L	I	M	I	В
M	Н	I	P	W	I	C	G	0	I	В	C	P	G	L	Ν	Т
T	E	K	C	A	J	E	F	I	L	Н	В	T	0	M	E	Н
U	Н	S	Ε	T	L	F	0	0	D	Q	K	У	У	T	A	R


Look up, down, across, backward and diagonally to find all of these things:


Maps Water
Radio Bailer
Jacket Whistle
Food Horn
Compass Flaregun
Sunglasses Life Jacket
Toolkit Raft

Toolkit Raft Sunhat Raincoat Find these things hidden throughout the room:


Fire Extinguisher
Life Saver
Paddle
Binoculars
Anchor
Flashlight
Sunblock Lotion
First Aid Kit

















## Three kids need to adjust their life jackets.

It is important to have a life jacket that fits properly and is not damaged. Write the child's number in the circle that matches what needs to be fixed.



This life jacket is unbuckled and on backwards!



This one's on right, but the straps need to be buckled and securely locked.



Too loose! Back to the boat house for a smaller size.


## What a fun fishing trip!

Fun, and safe because everyone is wearing a life jacket. Do you know what boats and life jackets have in common?

Use this code to find out what it is:







Count the boats on the lake.

How many sailboats are there?

How many motorboats are there?

How many boats are there in all?

If 4 of the boats are being unsafe, -

how many boats are being safe?

There are dangerous boating habits out on the lake. Put the number on the flag of the boats where you see these things happening.

1


Don't crowd too many people into your boat.


Never stand up in a small boat. Especially a sailboat.


ROCKS! ALWAYS look where you are going!


4

ALWAYS remember to wear your life jacket.









Get your feet wet and have fun learning about water safety!

